

The IR transmitter and receiver must be perfectly aligned in order to achieve the optimal operation of the photoelectric detector. However, a great deal of patience, time and effort is required to ensure that the receiver is receiving the maximum amount of infrared signal possible from the transmitter.

Optex has the solution the SL series is designed to lighten your workload while achieving perfect alignment.

## SNIPER VIEWFINDER™

#### X2 MAGNIFICATION LENS


The new telescope lens has a high level of visibility for optical alignment work. Even over long distances, a perfect installation and stable performance can be achieved in a short period.







X2 magnification lens



### BEAM ALIGNMENT UNIT: BAU-4 (option)

The BAU-4 beam alignment unit automatically and accurately adjusts the optical axis. This allows peak performance and gives one technician the ability to install the 200 m (650 ft.) Smart Line detector by himself.









#### LED INDICATOR AND SOUND ASSIST

## SL-QDM:TRANSMITTER AND RECEIVER SL-QDP: RECEIVER only

The alignment level indicators have 5 LEDs, each LED represents the level of alignment, ranging from poor to excellent. The optical alignment level can also be checked by sound.







**RECEIVER** 

# UPPER/LOWER BEAM SELECTION BUTTON

#### SL-QDM/SL-QDP only: TRANSMITTER AND RECEIVER

Optical alignment can be done without using a beam blocking plate since the SL has upper/lower beam selection button which enables to turn on and off the upper and lower beam alternately in the installation mode.



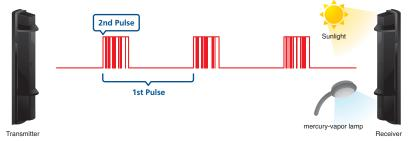








#### **Double Modulation Beam (SL-QDM/QDP only)**



The SL-QDM and SL-QDP series offer double modulation beams that differ in pulse patterns. This can enhance signal discrimination against potential noise interference such as sunlight or other external light sources, resulting in a reduction of missed or false alarms. Together with OPTEX triple layered Sunshine Protection Technology, it ensures high reliability under the severe outdoor security environment.

#### **QUAD BEAM & UNITED APPEARANCE**

By employing quad beam, it dramatically reduces false alarm caused by birds and falling leaves. Moreover, it is also important that the housing design of both long and short beams is harmonised. 60m (200ft.) range models, SL-200QN/SL-200QDP/SL-200QDM with a wide beam pitch is now available.





Conventional short beam

# Smartline series

#### **IP65 WATER/DUST PROTECTION**

Rubber seals is used for all conceivable points where water or dust may penetrate, such as wiring holes, wire ports and the outer openings on chassis.





# UV-resistant POLY CARBONATE COVER

Front cover is not clouded by ultraviolet ray during a long term. Therefore it will maintain the transparency of IR beams.



#### **SLIM BODY & LIGHT WEIGHT**

20% reduction of the body size and 15% reduction of the weight come together in the SL series.

#### **BEAM BLOCKING PLATE**

The plate can firmly be fixed on the lens unit without fear to be blown off by wind. The plates can be stored in the back of the front cover.



# ANTI FROST DESIGN (Hood design)

The hoods are positioned on both the upper beam and the lower beam to secure a high and stable beam power by preventing frost from attaching to the front cover.

#### **VIVID INTERIOR COLOR**

Easy-to-see vivid interior color for optical alignment.

#### **ALIGNMENT DIAL**

The alignment no longer requires a screwdriver. All you need is touch with your fingers for precise adjustment.

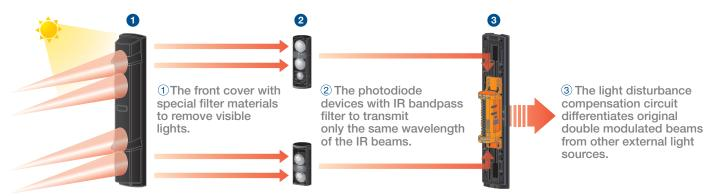
# QUAD BEAM WITH ASPHERICAL LENSES

The high-grade aspherical lens create more sharply defined and precise active infrared beams.

## **ENVIRONMENT RESISTANCE**

#### SUNSHINE PROTECTION TECHNOLOGY (SL-QDM/SL-QDP only)

The sunshine protection technology has a triple layer construction to give better performance against external light sources (e.g.:The sun, mercury-vapour lamps, and fluorescent lights).



#### BEAM POWER CONTROL SELECTOR (SL-QDM/SL-QDP only)

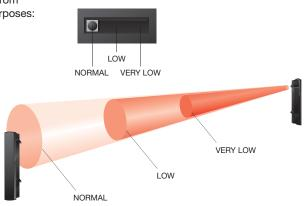
The beam power control selector allows you to manually adjust beam power from NORMAL to LOW or VERY LOW. This function is effective for the following purposes:

For countermeasure against crosstalk due to reflection of wall or floor by reducing beam power.

For countermeasure against interference due to unstable S/N (signal / noise) ratio when using multiple photo beams for long distance or beam stacking applications.

To reduce beam power when using the detector for a distance shorter than the rated distance.

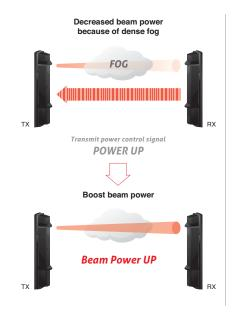
To search the peak value when making optical alignment to support perfect alignment.

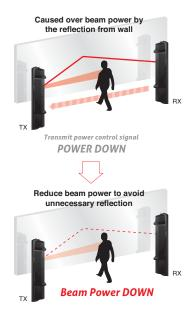


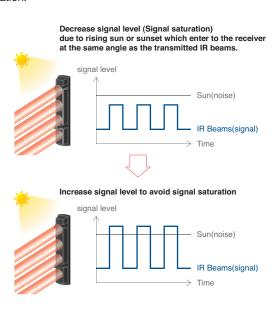
## A.T.P.C.-AUTOMATIC TRANSMIT POWER CONTROL (SL-QDM only)



Automatically controls, adjusts and optimizes the power of the beam and maintains optimal performance. It decreases false and missed alarms caused by fog, frost, cross talk, and signal saturation.







# **SELECTION GUIDE**

	HAI	RD-WIRED MODI	ELS	BATTEI	RY OPERATED N	IODELS
	ADVANCED	STANDARD	BASIC	STANDARD	BASIC	SOLAR BATTERY
Most appropriate	SL-200QDM SL-350QDM SL-650QDM	SL-200QDP SL-350QDP SL-650QDP	SL-200QN SL-350QN SL-650QN	SL-350QFR	SL-350QNR	SBU-4+ SL-QDM series
Appropriate	Old See Rule	श्रुव स्थाप				1
LIGHT DISTURBANCE (Expected impact :False alarm)	++	+				++
REFLECTION						
(Expected impact :Missed alarm)	++	+				++
INTERFERENCE	++	+		+		++
(Expected impact :Missed alarm)						
(Expected impact :False alarm)	+					+
LIGHTNING (Expected impact :Unit damage)	+	+	+	++	++	++
FROST  (Expected impact :False alarm)	++	+	+			
RE-TRANSMISSION FUNCTION	+					+
LED INDICATOR AND SOUND ASSIST	++	+				++
WIRELESS (BATTERY OPERATED) WIRELESS				++	++	+

## **HARD-WIRED MODELS**



ADVANCED MODEL

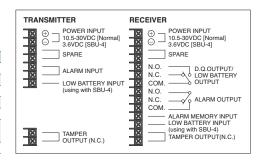
# **SL-200QDM/350QDM/650QDM**

#### **FEATURES**

- · High power quad beam
- Double modulation
- Beam power control selector
- A.T.P.C.-Automatic transmit power control
- I.A.S.C.- Integrated alignment status communication
- · Upper/lower beam selection button
- Beam power control selector
- Solar battery unit (Option : SBU-4)

#### **Specifications**

Model	SL-200QDM	SL-350QDM	SL-650QDM
Detection range	60m/200ft.	100m/350ft.	200m/650ft.
Beam frequencies	4ch selectable		
Current consumption	Normal 26mA/Max. 60mA		
Ambient temperature	-35°C - +60°C (-30°F - 140°F)		
Water protection	IP65		
Dimensions H x W x D	448 (17.6) x 79 (3.1) x 96 (3.8) mm(inch)		
Weight	2500 g(88.2oz)		





STANDARD MODEL

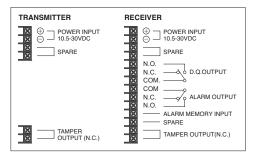
# **SL-200QDP/350QDP/650QDP**

#### **FEATURES**

- High power quad beam
- Double modulation
- Upper/lower beam selection button
- Beam power control selector

#### **Specifications**

Model	SL-200QDP	SL-350QDP	SL-650QDP	
Detection range	60m/200ft.	100m/350ft.	200m/650ft.	
Beam frequencies	4ch selectable			
Current consumption	Normal 17mA/Max. 24mA		4mA	
Ambient temperature	-35°C - +60°C (-30°F - 140°F)			
Water protection	IP65			
Dimensions H x W x D	448 (17.6) x 79 (3.1) x 96 (3.8) mm(inch)			
Weight		2400g(84.6oz)		





BASIC MODEL

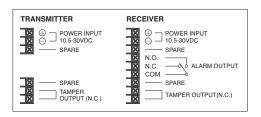
# **SL-200QN/350QN/650QN**

#### **FEATURES**

- · High power quad beam
- · Smart design Slim body
  - Vivid interior color

#### **Specifications**

Model	SL-200QN	SL-350QN	SL-650QN
Detection range	60m/200ft.	100m/350ft.	200m/650ft.
Beam frequencies	-		
Current consumption	38-40mA		
Operating temperature	-25°C - +60°C (-13°F - 140°F)		
Water protection	IP65		
Dimensions H x W x D	448 (17.6) x 79 (3.1) x 96 (3.8) mm(inch)		
Weight	2400g(84.6oz)		



## **BATTERY OPERATED MODELS**



STANDARD MODEL

# SL-350QFR

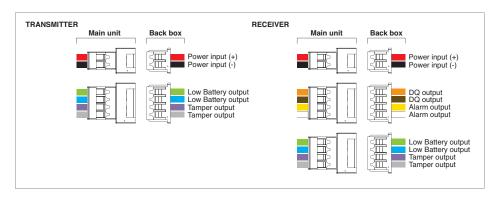
#### BASIC MODEL

# **SL-350QNR**



#### **FEATURES**

- · Long distance 100m / 350ft.
- · Long battery life 4 to 8 years
- Spacious back box for wireless transmitter



#### **Specifications**

Model	SL350QFR SL-350QNR		
Detection range	100m/350ft. 100m/350ft.		
Beam frequencies	4ch selectable	-	
Power source	Recommend: 3.6 V, 13.0Ah LSH20 lithium batteries manufactured by SAFT Operating range: 3.2 V - 4.0 V lithium batteries Transmitter: 2 or 4 units, Receiver: 2 or 4 units		
Current consumption	745μA		
Operating temperature	-20°C - +60°C (-4°F - 140°F)		
Water protection	IP65		
Dimensions H x W x D	452 (17.9) x 83 (3.3) x 138 (5.4) mm(inch)		
Weight	3300 g		

## **OPTION**



Replacement battery Rechargeable Li-ion Battery Pack

#### **LB-4** Approx. 2900 mAh



#### SOLAR BATTERY UNIT (OPTION)

SBU-4

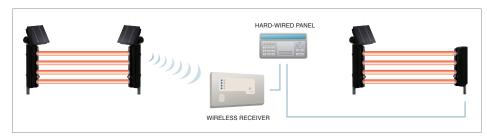
or SL-200QDM/SL-350QDM/SL-650QDM only



LOW BATTERY OUTPUT

#### **FEATURES**

- Small size and light weight Li-ion battery pack
- · Long battery life Non-sunshine days : approx. 7 days
- Spacious back box for wireless transmitter
- Battery common use unit (BCU-4 option)
- Anti-bird needle Included




#### **Specifications**

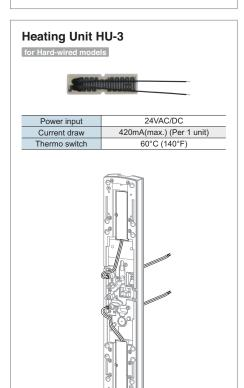
•			
Model	SBU-4		
Recharging time	Approx. 1 hour on sunshine day Approx. 6 hours on cloudy day		
Charging battery protection circuit	Charging is suspended at approx5°C or less,or approx. 60°C or more.		
Low battery output	Form C relay: 28 VDC, 0.2 A Low battery detection voltage: 3.4 V		
	Horizontal: ±180° (30-degree pitch)		
Alignment angle	Vertical: +15 - +90° (5 °pitch)		
	Under eave mounting: +0 - +55° (5° pitch)		
Mounting	Wall /horizontal surface/pole		



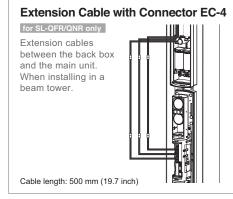


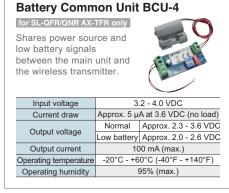














#### **SHORT RANGE MODELS**



#### AX-100TFR/200TFR

WIRELESS

#### BATTERY OPERATED PHOTOELECTRIC DETECTOR

AX-100TFR : Detection range 30m / 100ft. AX-200TFR : Detection range 60m / 200ft.



#### AX-70TN/130TN/200TN

#### SHORT RANGE PHOTOELECTRIC DETECTOR

AX-70TN: Detection range 20m / 70ft. AX-130TN: Detection range 40m / 130ft. AX-200TN: Detection range 60m / 200ft.

#### AX-100TF/200TF

#### 4ch. BEAM FREQENCIES SELECTABLE MODELS

AX-100TF: Detection range 30m / 100ft. AX-200TF: Detection range 60m / 200ft.



#### **OPTEX CO., LTD. (JAPAN)**

URL: http://www.optex.net/

**OPTEX INC. (U.S.)** 

URL: http://www.optexamerica.com/

**OPTEX DO BRASIL LTDA. (Brazil)** 

URL: http://www.optex.net/br/es/sec/

OPTEX (EUROPE) LTD. / EMEA HQ (U.K.)

URL: http://www.optexeurope.com/

## OPTEX TECHNOLOGIES B.V. (The Netherlands)

URL: http://www.optex.nl/

#### **OPTEX SECURITY SAS (France)**

URL: http://www.optex-security.com/

#### OPTEX SECURITY Sp.z o.o. (Poland)

URL: http://www.optex.com.pl/

#### **OPTEX PINNACLE INDIA, PVT., LTD. (India)**

URL: http://www.optex.net./in/en/sec/

#### OPTEX KOREA CO.,LTD. (Korea)

URL: http://www.optexkorea.com/

## OPTEX (DONGGUAN) CO.,LTD. SHANGHAI OFFICE (China)

URL: http://www.optexchina.com/